S.M.A.R.7. HUBECN INTRODUCTION

48 Wall Street, 11th Floor, New York NY, 10005 Telephone: +1 646 982 7040 Fax: +1 636 212 9844 E-mail: business@caufex.com

This document contains a general information on Real-time S.M.A.R.7. HUBECN™ System

I. GENERAL INFO.

- HUBECN™ ABC system is a full turn-key solution to operate any type of a Brokerage and/or Exchange. ABC means capability of:
 - "A"- managing A-Book;
 - "B"- managing B-Book;
 - "C"- managing a combination of "A" & "B"-Books.

HUBECN™ ABC platform consists of the following software parts, all written in a generic "C" program language:

- BBO Engine
- Order Matching & Processing Engine
- FIX Engine with FIX API
- Web Server
- 2. HUBECN™ BBO (Best Bid and Offer Order Routing and Matching Engine) implementation on a server side represents NDB/LMAX type FIX style. It uses codes for currencies, commodities, derivatives, metals, oil products, crypto products and other desired tradable instruments.

BBO Engine is capable to be connected to FIX API or any other type of API provided by exchanges, banks, prime brokers and desired Liquidity Providers.

Default version of HUBECN™ BBO includes pre-built FIX connection to LMAX, Currenex, AMI, Atlas ATS servers and able to listen on local ports 9876 (trade) and 9875 (quotes) as FIX server. As client, it is able to establish a basic session and listen to the depth of the book quotes.

Beyond mentioned FIX exchanges, it is able to connect to ItBit, BTC-e and Bitstamp bitcoin exchanges via their respective REST type protocols. When BBO receives a market order, the order is routed to the expected Best Bid/Ask price provided by the exchange for the given quantity. If there is not enough of liquidity at the best price from one liquidity provider, the order is split in the way that the best expected price for execution is achieved.

If one of the liquidity providers cancels the order, the cancelled part is re-routed to remaining liquidity providers.

BBO also generates "order accepted" after receiving next order and "order executed" messages as the order is (maybe partially) executed.

- **3. HUBECN™ Match** engine is used for the "Exchange Type" operation and allows matching clients Limit and Market orders. This creates a unique opportunity to provide trading by Matching clients orders 24 hours a day, 7 days a week.
 - Limit orders are stored within BBO and executed against a matched market order or routed to the desired LP in form of:
- 3.a. Limit Order or
- **3.b.** Market order, when a quote from this LP matches the price.
 - HUBECN™ BBO has a persistent Limit Order storage & possibility to toggle symbols being routed to LP or to stay in BBO.
- **4. HUBECN™ FIX** Engine with FIX API allows any third party to be connected to HUBECN™ ABC platform receiving prices and processing Market and Limit orders.

For trading Crypto Currencies (BTC/Bitcoins), new codes are used as well as a different coding of quantities. For standard currencies quantities, when used in FIX messages, they are divided by 10000.

For BTC based pairs, the quantity has to be multiplied by 10. This means that if you need to buy 0.01 BTC/USD, your FIX message will contain 0.1, i.e. the corresponding part of the FIX message will be "38=0.1".

Current HUBECN™ ABC implementation:

- **4.a.** Provides the full depth of the book quotes.
- **4.b.** MARKET and LIMIT orders are supported.
- 5. HUBECN™ WEB Server allows using browser-based Risk Management GUI on any device with any type of the operating system having a browser; this includes smart phones.

II. CONTENT.

This directory contains following files:

1. INTRODUCTION: This file

IMPLEMENTED INSTRUMENTS: List of symbol codes doc
 FIX-MarketData-API.html: Quotes protocol doc
 FIX-Trading-API.html: Trading protocol doc
 FIX-Implementation Examples: Example cases doc

III. THIRD PARTY SYSTEM CONNECTIVITY.

HUBECN™ BBO Engine outputs connectivity to 3rd party trading systems through BBO FIX API.

Multiple and any type of 3rd party trading systems can be connected to the same BBO Instance via HUBECN™ FIX API.

MetaTrader MT4 Server connectivity, besides FIX API, is performed via in-house developed MT4 FIX Bridge. The live connection will require SSL (i.e. Secure Socket Layer), which is an encryption used to secure the connection.

For the Risk Management efficiency our MT4 FIX Bridge recognizes Clients MT4 Account IDs, while orders are transferred to BBO Engine for the execution.

HUBECN™ BBO Engine has a persistent limit order storage & possibility to toggle symbols to be routed to LP or to stay in BBO.

IV. HUBECN™ BROWSER BASED RISK MANAGEMENT GUI.

HUBECN™ Risk Management Terminal functionality includes multiple modules allowing instantly managing the risk, providing capabilities to instantly adjust settings, change required parameters without restarting the entire engine.

ng ON RM ON	Offset 0	. 0	flut Off	Fuk	20 E	Rest	aut		Male	III.	13.0	K5.	SΕ	method	IL.	parts	Messa	ew L	m-p	Del	国区	mb I	egyad]								Stero	in 130	Desur	19:08
																Acch	Name	Escher	ge A	Ace Car		Helm	er .		Equity	7	Uni	p4.0			CADA	G,	n.P.L.	Net P	L Meg
	언		EUR/USO /					_	reus		¥			IE		can	XI.FI	13	00	US	0	2,000,000	00	2,000	,240 00			8.00		206,00	6,000 00		6.00		
Price And	Swar		Price	A	Last	34			Pri		Ann	100	Seems	1E		CET	3372	0	nd	Link	5	3,417,552	×	3,13	(918.23	13	KUTILE			11122	C 192.30	1,722,7	13.50	1,735,405	8
1344E 9170			1,2405		100	580			338		- 84		BTCE	Е		cm	GLF3	A	MG :	Util	0	1,000,000	00	1,000	,200 DO		and the same	0.00		100,00	0,000,00		0.00	0.	X
1,34401 22.00	13		1,24400		10.00			1	339		0.0		BTC	l v		an	X2.2%	- 1	u	1764	0	3,388,429	*	7,540	(31536	T	AJSSLA	0.10		22,91	9,949 .00	4,016.5	79.62	1,980,834	
124401 20.00			1,2404		10.00	500			338		0.0		BTCE	II	1		-	13	ex.	1762	5	1,140,282	=	3,12	200.20	19	9,742,9	20.50	13	412,71	1380.37	-979,4	40.30	-989,427	0
1.34400 10.00		5 B	1,24403		10.00				339		3.5		BTCI	le		(an	0150	BT	COE .	Link	0		00		0.00			0.00			0.00		0.00	0.	XI.
1,34403 30.00	C7	44	1,3400		10.00				342	00	2.4		DCT ET	16		(OT)	NLPA	BIND		1750	ol -		00		630			E-00			0.00		0.00	8.	
1,24395 50.00			1,2400		10,00			.9	341.		43		D-CTE	۱r		CPS	ar	H	85	1754	6	5,062,432	60	42	213.95	25	9,661,30	16.74		321,96	3,212.09	3,492,6	62.58	3,705,645	n -
13499 1.00			1.2099		10.00				341		4.1		TITLS	1		CP	CLFS	- 1	100	Link	20	0,157,139	10	200,11	319.90			0.00	30;	855,TI	1,992.63		0.00	0.	XI.
12090 1000	LA		1209		10,00	5000 5000		3	341		20		TID O			œ	NIPS.		n.	Line	4	99			16.90	•		6.00			9,092.25		6.56		.
LATE NO			1209			-	_		341.			-	11120	Ī		_	1770	11506		1760	-		oo -		0.00			0.00			0.04		0.00	0.	_
														li		(TX	_	m		Link	_	_	긁-	_	427	_		0.00	_	_	-92		0.00		
Questing Order Se	-	7	Dest	ng Orda	- 7		71	-	0	elne f	Order I	land.		1		1111						4374	1		(3)333						-	196	1000		
13406 500		di-	12401		1000		Sec.		361		91	and the same		l =		Large	can i	The last	100	Uni	0	SHEET	24	ENI	SELEC			0.00		HIE	distant.	Second	630	. 0	4
1,24405 40.00	0	1	3.24404		1.00				341.		97					al Large	223	- 1	101	US		5,499,303	99	3,29			1,000.1				HIDI	-1,832,1		-L796,339	
1.34402 34.70	Lb		12463		12.00	500	Sec		341		0.0	0			100		light.	- 14	100	LINE			×	ANT	0.00			0.00	130	TO NO.	0.00		0.00		
1.34400 42.00		6 6	1,2464		10:00	550	(Faul		341.		- 0.0		-			1GT	MIG		10	196		0.000,000		-	_	_		0.00	30		0,000 00		0.00		
1,24400 10.00			1,24400		10.00				541.		3.3						-		10	Links Links		0,990,022 1,962,008		100,013	SOLIN STOLEN		373,3	© 00 0 00			2 1960 CH 0.0962 Pi	-45,5	0.00	-15,599 0	
1.24403 10.00		4	1.24400		10.00				340.		2.0		-			de de	-	- 5		198		1.760			INIE		5.971.3				CENTER.		32.78	304	
1,34990 10.00		4	1,3400		10.00	880			340.		43		_	-		on.	770	_		UNI	_		2	-101	0.00	_	OSCILIO.	0.00			0.00		0.00		_
12499 132.00	- 6.0	ž I	1209		10.00			1	339		2.0				-			e jump			1	605,705		-10		_	1502.4		7	W2.3	4,882.19			409,276	
12438K 550	D	8	12097		200	880			338		2.0		-		_	-												_				August 1			100
934	нсих	THE ST	90.00	sincos.	TARRE	413.933	413110	MOON	Lien	1	3	HAGE	PROFE		CURT	-	CO NI	HATO	10,413	AL IN	0	91101	The CH	THEFT	1	Fred .	N. Per	DiCode	e o	16		PL	Net	ester.	No. 1
ex exam														- 77															-	_					
M 0000	+	Н		+	-3.00		-5.90		+	10	20-0.0	9		-51.50	Н	11.99	+	-738.59	1.00	+	143.38	2.00-31.5	2.2	0 4.00	+		+	+		-					
ur onus	-			-	П	2.00	13.00		\neg		1.0	0 4.00		2.50	\neg	\neg	- 3	(1,0)(1)	\neg	- 2	,777,94	14.0	0 14.0	0 0.10				\neg		_					
OC contin			1.00	-0.20	-0.94	-2.00	14.90	1.00		-4	97 24	8.00	1.00	29:43	1.04	11.40	1.00	363.28		1.00	\$65.73	200 23	4.3	0 5.80	31.00	26.50	4994	5.00	18.00	5.50					
CE 073235				\perp					\perp	1							_																		
anan	-			100	\vdash							-		0.77			-	447.1	-	-		-		100				-		_					
III ODOLFI III ODOLFI	-			0.20	\vdash		-27.70		100-1	D4 0	10-11	4		-1,52		490	-	847.14	-		934.77	-10	153	0 6.39		-	-	-		-					
n cours	_	Н		+	\vdash			-	+	+	+	1			-		-		-	-			+					-	_	-	=				
ed COLFII			- 1														1											-							
			7 3																					100							1				
HT COLFII	_								\top																										
_		20.50	-1,599-00-1-9	4			6.63	2.00						14,90		0.50		,703.22		5-00, 1,	120.43	16.0	4.1	01-4.30	31,10	26.50	0.90 9	9.00	18.10	1.20					
00 mikagegaki 00 mikagegaki 92	04,210.00	177.100							-																										
00 anchagegals) 00 anchagegals) 00 safkins	04,230.00	-			1 1				-	+	-	-					-	-	-	-		-	-				-	-		-					
50 mihagegahl 50 mihagegahl 50 mikem 50 sithita	04,230.00	37.30		\blacksquare	=			_								_	\rightarrow	3.00	-	-	_	-	-		-		-	+	-	-					
50 mikagegald 50 mikagegald 50 mikage 50 mikage 50 mikage 50 mikage	04,230.00			E				-	_	-	_	_	-		_				1000				1						-	_					
80 enhagegald 9.2 00 enhagegald 9.2 00 salepta 80 SUTATE 00 ste 00 sale	04,230.00		0.00	F			-1.00	1.00	100	Ŧ				.21.20	\Box		-	-3.11	1.00			-0.0								_					
00 enhageget 00 00 enhageget 00 00 settors 00 softwar 00 sta 00 set	084,250.00		0.02				-1.00	1.00	100	Ī	-21	XX		21.20			1	3,33	1.00			-0.0					-	7		4					
00 enhagegabl 00 enhagegabl 00 sehegegabl 00 sehege 00 set 00 set 00 set 00 set 00 set			0.02		-3.96		-1.00	1.00		64-1		XX.	1.00	21.20	1.04		1.00	3,33	1.00	-	440	40		-0.00	190				-0.10	4.50	I				

Inverted spreads are displayed in "Peach" color.

HUBECN™ Risk Management Terminal is secured browser-based Graphical User End. It is a complete Risk Management application, which can be launched even on any smart phone that creates a convenient back up option to manage business via the phone. It consists of the several important parts with the corresponding functionality described below:

1. Horizontal "Main Menu"



- 1.a. "Trading ON/OFF" instantly enables and disables Order Straight Through Processing to the BBO Engine.
- 1.b. "RM ON/OFF" turns customized Risk Management (See RM, Point 1.h.) ALGO ON and OFF
- 1.c. "Offset ON/OFF" Instantly turns automatic Order Straight Through Processing to the Liquidity Providers
- 1.d. "FOK" turns ON and OFF order "Fill or Kill" functionality
- 1.e. "Restart" button restarts the entire BBO Engine on the server side
- 1.f. "Main" displays the main screen of the Risk Management GUI
- 1.g. "BS" displays a complete screen of the Instrument based risk management "Blotter Summary" (See. Point IV.5) and allows to see it w/o scrolling

Inst	Market	SAmt	AvgSell	BAmt	AvgBuy	Ofst P/L	MM Amt	MM Avg	MM P/L	Total P/L	Day
XPT	N/A	0.30	1249.50			0	0.30	1249.50	0	0	Week
XPD	N/A	0.10	782.80			0	0.10	782.80	0	0	Month
Gold	N/A	0.10	1168.30			0	0.10	1168.30	0	0	Year
USD/JPY	N/A	0.00	121.410			0	0.00	121.410	0	0	real
USD/CHF	N/A			2.00	0.98318	0	2.00	0.98318	0	0	User
USD/CAD	N/A	0.00	1.13235			0	0.00	1.13235	0	0	
NZD/JPY	N/A	14.00	92.215	14.00	92.246	0			0	0	Clear
GBP/USD	N/A			109.57	1.57197	0	109.57	1.57197	0	0	
GBP/CAD	N/A	4.00	1.78639	3.00	1.78708	0	1.00	1.78535	0	0	
EUR/USD	N/A	259.12	1.18946	258.00	1.18893	0	1.12	1.17917	0	0	
EUR/GBP	N/A	0.10	0.79211			0	0.10	0.79211	0	0	
BTC/USD.e	277.77	1.99	372.14	1.00	286.99	0.00	0.99	372.14	93.43	93.44	
BTC/USD	277.75	2,319.98	410.53	671.00	291.00	9.62	1,648.98	400.79	202,886.09	202,895.72	
BTC/JPY	33860			9.90	49539	0	9.90	49539	-155,228.66	-155,228.66	
BTC/EUR	241.49			4,220.00	436.27	0	4,220.00	436.27	-821,937.58	-821,937.58	
BTC/CAD	339.23			9.00	511.41	0	9.00	511.41	-1,549.55	-1,549.55	

1.h. "RM" displays current Positions and "Algorithmic Risk Management" screen with the corresponding ALGO settings




1.i. "Routing" tab activates Liquidity Connectivity Screen.

Settings allow to:

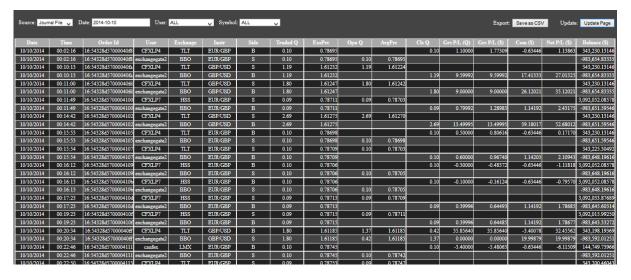
- Activate and Deactivate Liquidity A and B books
- Change Liquidity routing settings and manage the A-Book at the level of Buy and Sell sides of each tradable instrument in combination with desired Liquidity Sources
- Change Liquidity routing settings and manage the B-Book at the level of Buy and Sell sides of each tradable instrument
- Change Liquidity routing settings and manage the combination of A & B-Books (C-Book, See Point I.1) at the level of Buy
 and Sell sides of each tradable instrument in a combination with desired Liquidity Sources

In addition to the **Routing** screen to mange connected Liquidity Sources, HUBECN™ A/B/C system provides "**Config"** file, with the settings allowing to assign users to the specific Liquidity Groups with the specific rules managing Liquidity Sources connectivity.



1.j. "Reports" displays customized reports for any of connected Liquidity Source and/or B2B Client and their transactions.

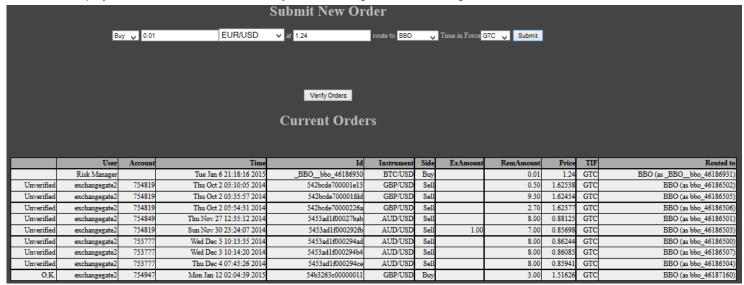
Provides an access to the daily transactional reporting system at the level of every single Liquidity Provider and every single trading system (MetaTrader, J-Trader, etc.) connected to HUBECN™ ABC Engine via HUBECN™ FIX API.



1.k. "Messages" displays Server Side System Logs including connectivity issues of all connected Liquidity Sources. Orders being processed with the corresponding prices, amounts, their routing Liquidity destinations and confirmed execution status.

```
2015-01-12 00:00:48.926 953: FIX: Login accepted for exchangegate2 from (SBO) to socket 15)
2015-01-12 00:00:50.719 397: Connection accepted from (SBO) to socket 16
2015-01-12 00:00:50.981 042: FIX: Login accepted for exchangegate1 from (Socket 16)
2015-01-12 00:45:14.208 656: fixPeriodicCheckOfConnections: not yet implemented
2015-01-12 00:45:34.145 468: gethostbyname: api.itbit.com -->
2015-01-12 01:41:16.350 810: Received new market order exchangegate2 754947 54b3263c00000001: SELL 5.00 * EUR/USD.
2015-01-12 01:41:16.350 810: Split: SELL 5.00 --> HSS;
2015-01-12 01:41:16.450 155: Order accepted HSS bbo_46187147: SELL 5.00 * EUR/USD EXECUTED 5.00 @ 1.18621
```

1.I. "Limit" displays all Limit Orders stored in the system including Persistent Storage



1.m. "Trade" displays "Reconciliation Trade" window allowing manual Trading and Manual Position Reconciliation.

	Rec	oncil	liation	Trade
		EUR	/USD	<u>~</u>
Exchange	Account	Position	Trade Side	Amt to Trade
LMX	CFXLP1		Buy 🖕	
CPM	CFXLP2	-738.59	Buy 📦	
АМІ	CFXLP3		Buy 📡	
TLT	CFXLP4	2,470.05	Sell 🗸	
LMX	caufex	273.42	Sell 🗸	
BTCE	CFXLP5		Buy 🗸	
BTSTMP	CFXLP6		Buy 🗼	
HSS	CFXLP7	-145.79	Buy 🗸	
HS	CFXLP8		Buy 🗸	
ATL	CFXLP9		Buy 📡	
BBOReal	CFXLP10		Buy 📡	
ITBIT	CFXLP11		Buy 🖕	
		Cano	el Subm	it

- 1.n. "Logout" tab is used to Logout from the GUI
- 2. BBO Incoming "LP Order Depth of the Book" allows to watch Depth of the Market in a combination of incoming data feed and available quantity. Window w/ Instrument "Drop Down" Menu and "Q" space to enter desired Order Quantity.

SELL side of the book is displayed in Blue color and BUY side of the book in Pink color

This window also incorporates:

Sell and Buy order submission includes Book Swap for every single tradable instrument; this is required for the A-book reconciliation and B-Book management

- 2.a. "BUY" & "SELL" buttons for Manual Order Submission
- 2.b. "BUY Book Swap" and "SELL Book Swap" buttons to Manual whole Book Swap

	EUR/USD	<	Q:		EUR/USD.hs	5 >	Q:		BTC/USD	ζ	Q:
	Price	Amt	Source		Price	Amt	Source		Price	Amt	Source
2-	1.34413	35.00	LMX		1.34416	135.00	HS	-	571.98	0.01	BTCE
& Swa	1.34413	200.00	HSS	k Swa	1.34415	365.00	HS	k Swap	571.60	0.19	BTCE
Boo	1.34412	2.00	LMX	Boo	1.34414	170.00	HS	Book	570.70	0.25	BTCE
201	1.34412	110.00	HSS	-	1.34413	200.00	HS	100	570.50	0.05	BTCE
BUV	1.34411	4.60	LMX	BELL	1.34412	110.00	HS	BUY	570.50	0.40	BTCE
4	1.34418	10.00	TLT	T	1.34410	30.00	HS	T	582.15	1.46	BTSTMP
38	1.34416	10.00	TLT	SEL	1.34409	155.00	HS	SEL	582.13	0.58	BTSTMP
	1.34412	56.00	CPM		1.34408	95.00	HS		581.13	5.40	BTSTMP
k Sun	1.34411	34.00	CPM	k Swa	1.34407	220.00	HS	k Swa	581.10	0.12	ATL
Boo	1.34410	30.00	HSS	Box	1.34406	310.00	HS	Boo	581.00	0.28	BTSTMP

3. BBO **Outgoing "Quoting Order Depth of the Book"** allows to watch Bid & Offer prices consisted of the combination of prices received from Liquidity Providers and Clients Limit Orders with the corresponding amounts

Quoting	Order Book		Quoting	Order Book		8	Quoting C	order Book	
1.34415	402.00	65	1.34416	135.00	HS		578.36	0.01	-
1.34414	205.05	10-	1.34415	365.00	HS		577.97	0.19	2
1.34413	235.00	0.4	1.34414	170.00	HS		577.07	0.25	- 2
1.34412	112.00	0.4	1.34413	200.00	HS		576.88	0.05	- 2
1.34411	4.60	LMX	1.34412	110.00	HS		576.87	0.40	-
1.34418	10.00	TLT	1.34410	30.00	HS		575.77	1.46	- 1
1.34416	10.00	TLT	1.34409	155.00	HS		575.75	0.58	-
1.34412	56.00	CPM	1.34408	95.00	HS	-	574.75	5.40	
1.34411	34.00	CPM	1.34407	220.00	HS		574.72	0.12	7
1.34410	35.00		1.34406	310.00	HS	8	574.62	0.28	

- 4. "Liquidity Connectivity" and "Account Position Blotter" with:
- **4.a.** "Liquidity Management" Financial Blotter with Check Boxes allows to Customize and Manage (activate and deactivate) Liquidity lines and B2B platforms connected to the HUBECN™ Engine. Access to the real time Financial Information, such as Balance, Equity, Used Margin, Usable Margin, Gross/Net P/L, Margin Call of every single Liquidity Provider and B2B client (trading system) connected to HUBECN™ Engine via HUBECN™ FIX API.

	Acc Name	Exchange	Acc Curr	Balance	Equity	UsdMrg	UsblMrg	Grs P/L	Net P/L	MrgCall
V	CFXLP1	LMX	USD	1,000,000.00	1,000,000.00	0.00	100,000,000.00	0.00	0.00	
~	CFXLP2	CPM	USD	999,995.26	999,972.79	13,441.10	99,983,838.41	-21.80	-22.47	1
	CFXLP3	AMI	USD	1,000,000.00	1,000,000.00	0.00	100,000,000.00	0.00	0.00	
~	CFXLP4	TLT	USD	1,036,666.81	1,156,306.19	19,449,290.03	96,181,329.85	120,611.80	119,639.38	
~	caufex	LMX	USD	954,660.86	793,779.03	34,441,097.92	44,936,805.29	-159,159.61	-160,881.83	
~	CFXLP5	BTCE	USD	0.00	0.00	0.00	0.00	0.00	0.00	
~	CFXLP6	BTSTMP	USD	0.00	0.00	0.00	0.00	0.00	0.00	
V	CFXLP7	HSS	USD	828,278.53	1,020,593.52	24,579,773.61	77,479,578.85	193,544.10	192,314.98	
~	CFXLP8	HS	USD	200,557,418.56	200,557,339.01	310,278.30	20,055,423,623.62	-64.02	-79.54	
~	CFXLP9	ATL	USD	0.00	0.00	0.00	0.00	0.00	0.00	
	Risk Manager		USD	184,221.92	184,154.61			-67.31		
	exchangegatel	BBO	USD	-6,273,448.53	-6,239,045.79	13,270,933.50	610,633,646.13	33,207.35	34,402.73	
	SGTMT4	BBO	USD	-100,000,000.00	-100,000,000.00	0.00	10,000,000,000.00	0.00	0.00	
	atm	ВВО	USD	-100,000,000.00	-100,000,000.00	0.00	100,000,000.00	0.00	0.00	
	satl	ВВО	USD	0.00	0.00	0.00	0.00	0.00	0.00	
	BBO Tot	als [USD]		103,571.51	288,944.77	65,522,947.47	9,863,371,529.91	188,117.82	185,373.26	

4.b. "Liquidity & Client Account Summary" After clicking on the specific LP and/or B2B client row, corresponding "Account Position" drop down Report appears.

BTC/JPY	В	9.90	49539	26784	49538	-225,280.96	-225,267.59	\$-1,914.09
BTC/USD	S	1,669.00	398.91	232.60	398.92	277,579.51	277,598.64	\$277,598.64
BTC/USD.c	В	4.41	197.32	227.98	197.12	135.20	136.07	\$136.07
AUD/CAD	В	0.10	0.96897	0.98177	0.96892	128.00	128.49	\$103.51
AUD/USD	В	7.60	0.82844	0.79080	0.82840	-28,606.40	-28,576.30	\$-28,576.30
CAD/CHF	В	1.70	0.84126	0.70547	0.84122	-23,084.30	-23,078.31	\$-26,380.94
EUR/AUD	В	2.00	1.44243	1.42400	1.44235	-3,686.00	-3,671.81	\$-2,903.45
EUR/GBP	S	14.90	0.79571	0.74982	0.79574	68,377.33	68,433.14	\$102,700.35
EUR/JPY	В	0.40	143.918	132.440	143.912	-459,170.27	-458,905.51	\$-3,899.30
EUR/USD	S	2,629.71	1.23960	1.12528	1.23965	30,062,864.15	30,077,631.42	\$30,077,631.42
GBP/JPY	S	5.00	182.019	176.602	182.028	2,708,775.00	2,713,193.76	\$23,055.10
GBP/USD	В	1,103.77	1.56705	1.50074	1.56697	-7,319,147.93	-7,310,872.15	\$-7,310,872.15
NZD/JPY	В	33.50	92.494	87.792	92.490	-15,754,748.50	-15,739,998.94	\$-133,742.31
USD/CAD	В	16.09	1.10195	1.24136	1.10188	224,449.96	224,549.85	\$180,901.85
USD/CHF	S	3.40	0.96178	0.87456	0.96182	29,654.80	29,669.64	\$33,925.22
USD/JPY	S	5.60	118.400	117.683	118.405	401,520.00	404,820.35	\$3,439.92
Gold	S	33.10	1234.25	1284.56	1234.31	-16,652.32	-16,630.87	\$-16,630.87
Silver	S	26.50	17.385	18.112	17.386	-19,243.50	-19,219.31	\$-19,219.31
UK-Brent	В	0.90	86.01	49.74	86.01	-3,264.91	-3,264.69	\$-3,264.69
US-Crude	В	93.00	96.18	46.42	96.18	-462,810.03	-462,788.69	\$-462,788.69
XPD	S	18.10	795.57	763.30	795.61	5,842.15	5,849.14	\$5,849.14
XPT	В	5.20	1277.13	1269.60	1277.07	-391.79	-388.48	\$-388.48

Access Position information for each Liquidity Provider and B2B client (trading system) connected to HUBECN™ BBO via HUBECN™ FIX API. Open Position screen automatically appears right after clicking on the row of the desired Liquidity Source or B2B Client.

5. Risk management "**Position Blotter**". Access to real-time Risk Management Blotter including Average Buy and Sell prices, amounts, Mark-to-Market (MM) amounts, MM prices and MM P/L.

Inst	Market	SAmt	AvgSell	BAmt	AvgBuy	Ofst P/L	MM Amt	MM Avg	MM P/L	Total P/L	>	Day
XPT	N/A	0.30	1249.50			0	0.30	1249.50	0	0		Week
XPD	N/A	0.10	782.80			0	0.10	782.80	0	0		Month
Gold	N/A	0.10	1168.30			0	0.10	1168.30	0	0		Year
USD/JPY	N/A	0.00	121.410			0	0.00	121.410	0	0		rear
USD/CHF	N/A			2.00	0.98318	0	2.00	0.98318	0	0	1	User
USD/CAD	N/A	0.00	1.13235			0	0.00	1.13235	0	0		_
NZD/JPY	N/A	14.00	92.215	14.00	92.246	0			0	0	¥	Clear

- 6. Risk management "Feed Control Panel". Feed Control Panel window with:
- **6.a.** Lean allows shifting of the price feed of both- Bid and Ask to the left (in case of entering "- figure") and to the right (in case of entering "+figure") in the corresponding field for each tradable instrument in a "Lean" column.
- 6.b. Shift Bid allows independent shifting of a "Shift Figure" to the "Left" and "Right" the same way as described in Point a.
- **6.c.** Shift Ask allows independent shifting of a "Shift Figure" to the "Left" and "Right" the same way as above.

"Feed Control Panel" window with "0" value entered in "Shift Bid", "Shift Ask and "Lead' columns displays the original "Incoming" data feed received from the LPs, managed by the BBO engine and distributes the outgoing feed (original or modified) to the users through BBO FIX API.

					ShiftBid	Bid	Instrument	Ask	ShiftAsk						Lean	^
-10	-7	-5	-3	-1	0	326.25	BTC/CAD	322.49	0	+1	+3	+5	+7	+10	0	1
-10	-7	-5	-3	-1	0	0.74726	EUR/GBP	0.74733	0	+1	+3	+5	+7	+10	0]
-10	-7	-5	-3	-1	0	8.73880	EUR/HKD	8.73982	0	+1	+3	+5	+7	+10	0)
-10	-7	-5	-3	-1	0	310.950	EUR/HUF	311.232	0	+1	+3	+5	+7	+10	0	1 I

7. Risk management "Transactional Blotter" with the instrument-based "Reconciliation" button. Allows access to the real time Transactional Position Blotter showing open positions for each tradable instrument. Access Position Reconciliation Trading capabilities automatically showing default amounts due to be reconciled

		BTC/CAD	BTC/EUR	BTCUPY	BIC/USD	BTC/USD.c	AUD/CAD	AUD/JPY	AUD/NZD	AUD/USD	CAD/CHF	CAD/JPY	CHF/JPY	EUR/AUD	ZUR/CAD	EUR/CHF	EURCZK	EURGBP	ZUR/JPY	EUR/USD	GBP/AUD	GBP/CAD	GBP/JPY	GBP/USD	NZD/JPY	NZD/USD	USD/CAD	USD/CHF	USD/JPY	Gold	Silver	UK-Breut	US-Crude	XPD	XPT
LMX	CFXLP1																																		\neg
CPM	CFXLP2							-3.00		-5.80				-0.20	-0.03			-31.50	18.99	-738.59	-1.00			-143.35		2.00	-31.59	2.20	-8.00						
AMI	CFXLP3																																		
TLT	CFXLP4						-0.10		2.00	37.00				-2.00	5.00	-8.00		3.10		2,470.05				-3,042.96			14.00	12.60	0.10						\Box
LMX	caufex				1.00		-0.20	3.00	-2.00	14.90	-0.70		1.04	0.10	0.03	8.00	1.00	59.68	-18.50	273.42			5.90	1,296.38	-33.50	-2.00	2.51	6.30	7.10	33.00	26.50	-0.90	-93.00	18.00	-5.50
BTCE	CFXLP5																																		
BTSTMP	CFXLP6																																		\Box
HSS	CFXLP7						0.20			-51.70		1.00	-1.04	0.10	-2.00			6.72	-0.90	-143.80				898.73			-1.00	-15.70	6.39						
HS	CFXLP8																																		
ATL	CFXLP9																																		\Box
BBOReal	CFXLP10																																		
ITBIT	CFXLP11																																		
BBO	exchangegate l																																		\Box
ВВО	exchangegate2	9.00	4,220.00	9.90	-1,649.00	-0.99	0.10			6.60	1.70			2.00				-14.90	0.40	-2,629.81			-5.00	1,100.77	33.50		16.09	-3.40	-5.60	-33.10	-26.50	0.90	93.00	-18.10	5.20
BBO	mt4sync																																		\Box
ВВО	user																																		
BBO	QA1																																		
BBO	QA2																																		\Box
BBO	QA3																																		
BBO	QA4																																		
BBO	QA5																			1.00		-1.00													
BBO	SGTMT4																																		
BBO	atm																			3.00															
BBO	satl																																		
BBO	development				-0.98					-1.00	-1.00	-1.00			-3.00		-1.00	-23.20		763.61	1.00		-0.90				-0.01								
ITBIT	CFXLP11																																		
Total		9.00	4,220.00	9.90	-1,648.98	-0.99												-0.10		-1.12		-1.00		109.57			-0.00	2.00	-0.00	-0.10				-0.10	-0.30